Local Market Updates

A free research tool from the REALTOR® Association of the Sioux Empire Brought to you by the unique data-sharing traditions of the REALTOR® community



Worthing

December

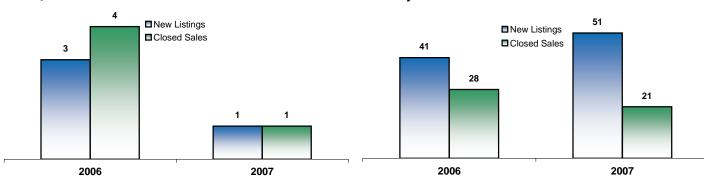
Year to Date

Lincoln County, SD	2006	2007	Change	2006	2007	Change
New Listings	3	1	- 66.7%	41	51	+ 24.4%
Closed Sales	4	1	- 75.0%	28	21	- 25.0%
Average Sales Price	\$158,600	\$111,000	- 30.0%	\$122,131	\$122,229	+ 0.1%
Percent of Original List Price Received at Sale*	95.1%	91.1%	- 4.3%	98.2%	96.2%	- 2.0%
Average Days on Market Until Sale	66	73	+ 10.6%	64	73	+ 13.6%
Total Current Inventory**	NA	14	NA			
Single-Family Detached Inventory	NA	14	NA			

*Does not account for list prices from any previous listing contracts or seller concessions **City inventory figures were first tracked in January 2008

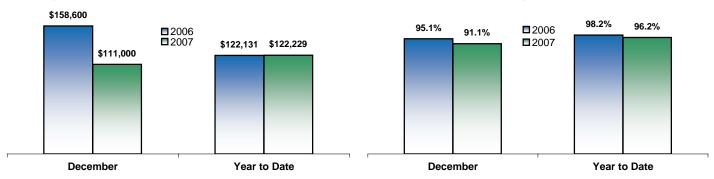
Activity—Most Recent Month

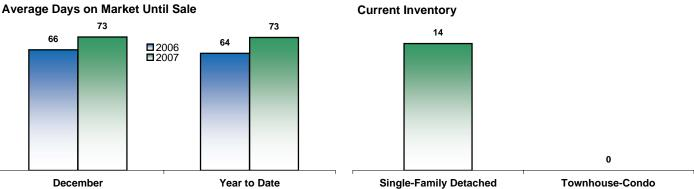
Activity—Year to Date



Average Sales Price

Ratio of Sales Price to Original List Price





Some of the figures referenced in this report are for only one month worth of activity. As such, they can sometimes look extreme due to the small sample size involved.