Local Market Updates

A free research tool from the REALTOR® Association of the Sioux Empire

Brought to you by the unique data-sharing traditions of the REALTOR® community



Tea

February

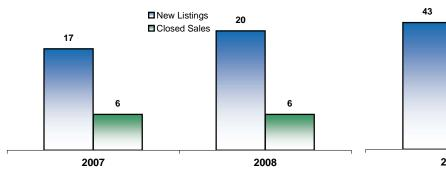
Year to Date

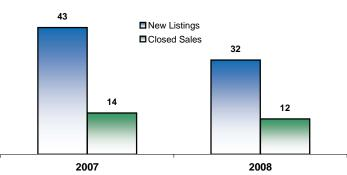
Lincoln County, SD	2007	2008	Change	2007	2008	Change
New Listings	17	20	+ 17.6%	43	32	- 25.6%
Closed Sales	6	6	- 0.0%	14	12	- 14.3%
Average Sales Price	\$86,243	\$121,717	+ 41.1%	\$121,700	\$103,225	- 15.2%
Percent of Original List Price Received at Sale*	91.7%	97.1%	+ 5.9%	91.7%	92.5%	+ 0.9%
Average Days on Market Until Sale	63	101	+ 61.1%	111	79	- 28.9%
Total Current Inventory**	NA	49	NA			
Single-Family Detached Inventory	NA	44	NA			

*Does not account for list prices from any previous listing contracts or seller concessions **City inventory figures were first tracked in January 2008

Activity—Most Recent Month

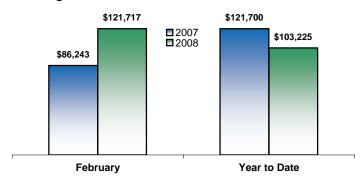
Activity—Year to Date

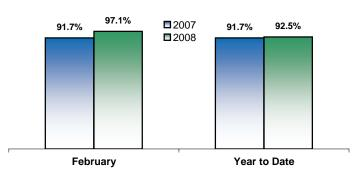




Average Sales Price

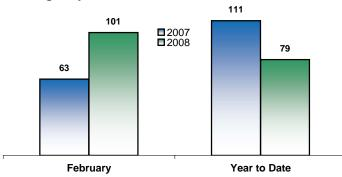
Ratio of Sales Price to Original List Price

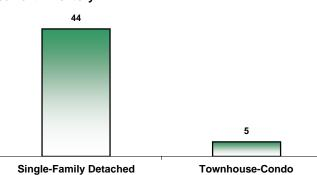




Average Days on Market Until Sale

Current Inventory





Some of the figures referenced in this report are for only one month worth of activity. As such, they can sometimes look extreme due to the small sample size involved.