# **Local Market Updates**

A free research tool from the REALTOR® Association of the Sioux Empire

Brought to you by the unique data-sharing traditions of the REALTOR® community



# Worthing

# **April**

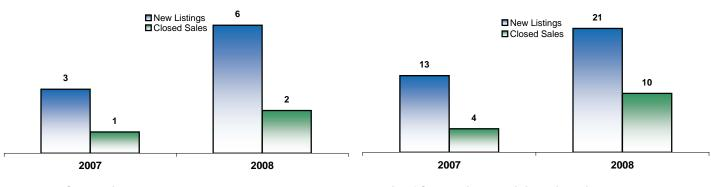
## **Year to Date**

Lincoln County, SD	2007	2008	Change	2007	2008	Change
New Listings	3	6	+ 100.0%	13	21	+ 61.5%
Closed Sales	1	2	+ 100.0%	4	10	+ 150.0%
Average Sales Price	\$115,500	\$136,250	+ 18.0%	\$132,350	\$109,400	- 17.3%
Percent of Original List Price Received at Sale*	100.0%	100.3%	+ 0.3%	92.6%	94.6%	+ 2.2%
Average Days on Market Until Sale	105	39	- 63.3%	72	81	+ 12.5%
Total Current Inventory**	NA	11	NA			
Single-Family Detached Inventory	NA	11	NA			

\*Does not account for list prices from any previous listing contracts or seller concessions \*\*City inventory figures were first tracked in January 2008

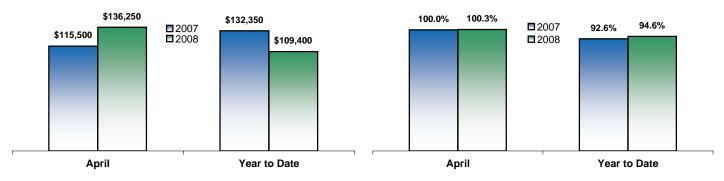
### **Activity—Most Recent Month**

### Activity—Year to Date



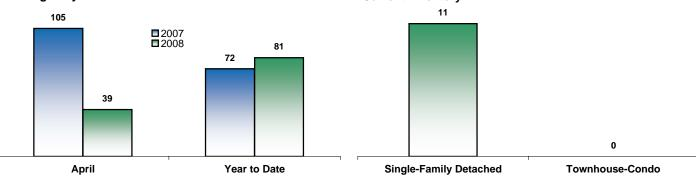
#### **Average Sales Price**

### **Ratio of Sales Price to Original List Price**



#### **Average Days on Market Until Sale**

#### **Current Inventory**



Some of the figures referenced in this report are for only one month worth of activity. As such, they can sometimes look extreme due to the small sample size involved.