Local Market Update – April 2014

A RESEARCH TOOL PROVIDED BY THE REALTOR® ASSOCIATION OF THE SIOUX EMPIRE, INC.



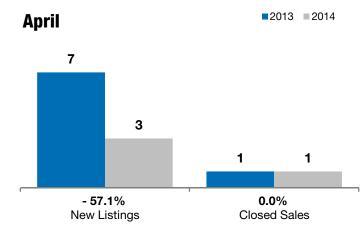
2013 2014

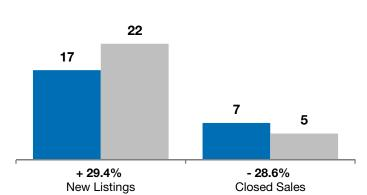
	- 57.1%	0.0%	+ 63.9%	
Lonnov	Change in	Change in	Change in	
Lennox	New Listings	Closed Sales	Median Sales Price	

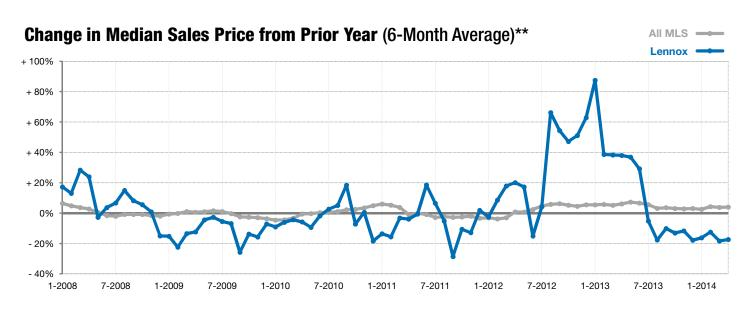
Lincoln County, SD	April			Year to Date		
	2013	2014	+/-	2013	2014	+/-
New Listings	7	3	- 57.1%	17	22	+ 29.4%
Closed Sales	1	1	0.0%	7	5	- 28.6%
Median Sales Price*	\$77,500	\$127,000	+ 63.9%	\$146,000	\$127,000	- 13.0%
Average Sales Price*	\$77,500	\$127,000	+ 63.9%	\$161,486	\$124,480	- 22.9%
Percent of Original List Price Received*	91.2%	97.8%	+ 7.2%	96.9%	96.7%	- 0.2%
Average Days on Market Until Sale	377	69	- 81.7%	109	73	- 33.7%
Inventory of Homes for Sale	12	16	+ 33.3%			
Months Supply of Inventory	0.0	0.0				

Year to Date

Does not account for list prices from any previous listing contracts or seller concessions. | Activity for one month can sometimes look extreme due to small sample size.







** Each dot represents the change in median sales price from the prior year using a 6-month weighted average. This means that each of the 6 months used in a dot are proportioned according to their share of sales during that period. | Current as of May 9, 2014. All data from RASE Multiple Listing Service. | Powered by 10K Research and Marketing.