Local Market Update – November 2019

A RESEARCH TOOL PROVIDED BY THE REALTOR® ASSOCIATION OF THE SIOUX EMPIRE, INC.



2018 2019

+ 100.0% + 100.0% + 59.4%

Luvorno	Change in	Change in	Change in	
Luverne	New Listings	Closed Sales	Median Sales Price	

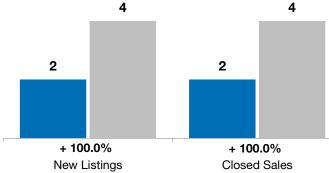
Year to Date

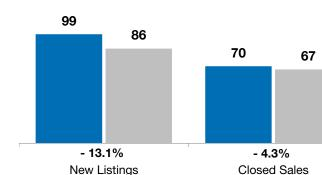
Rock County, MN	Ν	November			Year to Date		
	2018	2019	+ / -	2018	2019	+ / -	
New Listings	2	4	+ 100.0%	99	86	- 13.1%	
Closed Sales	2	4	+ 100.0%	70	67	- 4.3%	
Median Sales Price*	\$85,000	\$135,450	+ 59.4%	\$121,000	\$148,000	+ 22.3%	
Average Sales Price*	\$85,000	\$178,475	+ 110.0%	\$131,983	\$161,809	+ 22.6%	
Percent of Original List Price Received*	87.3%	95.0%	+ 8.9%	95.6%	95.7%	+ 0.1%	
Average Days on Market Until Sale	98	104	+ 5.6%	99	144	+ 46.2%	
Inventory of Homes for Sale	40	21	- 47.5%				
Months Supply of Inventory	6.2	3.1	- 49.4%				

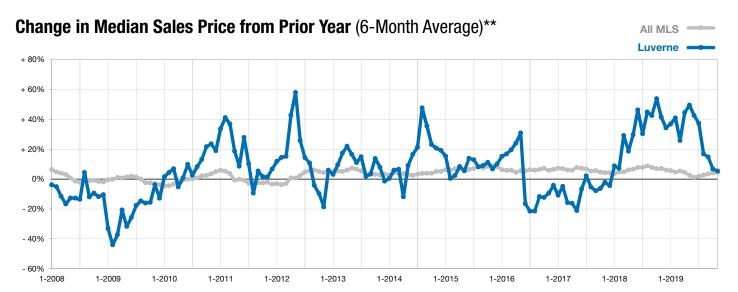
* Does not account for list prices from any previous listing contracts or seller concessions. Activity for one month can sometimes look extreme due to small sample size.

November









** Each dot represents the change in median sales price from the prior year using a 6-month weighted average. This means that each of the 6 months used in a dot are proportioned according to their share of sales during that period.