Local Market Update - May 2020

A RESEARCH TOOL PROVIDED BY THE REALTOR® ASSOCIATION OF THE SIOUX EMPIRE, INC.



Beresford

+ 33.3%

0.0%

+ 2.5%

Change in **New Listings**

Year to Date

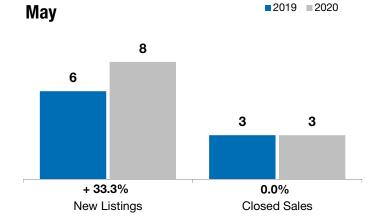
Change in **Closed Sales**

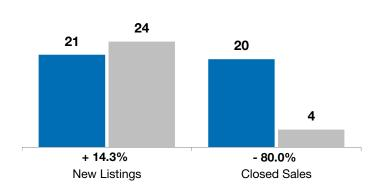
Change in **Median Sales Price**

■2019 ■2020

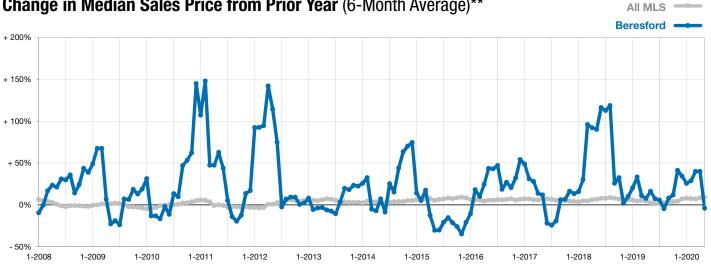
Union County, SD		мау			Year to Date		
	2019	2020	+/-	2019	2020	+/-	
New Listings	6	8	+ 33.3%	21	24	+ 14.3%	
Closed Sales	3	3	0.0%	20	4	- 80.0%	
Median Sales Price*	\$136,500	\$139,900	+ 2.5%	\$135,700	\$182,450	+ 34.5%	
Average Sales Price*	\$133,000	\$174,267	+ 31.0%	\$141,565	\$186,950	+ 32.1%	
Percent of Original List Price Received*	119.1%	99.9%	- 16.1%	98.5%	98.9%	+ 0.3%	
Average Days on Market Until Sale	47	114	+ 141.8%	113	103	- 8.8%	
Inventory of Homes for Sale	16	14	- 12.5%				
Months Supply of Inventory	5.2	4.7	- 9.8%				

^{*} Does not account for list prices from any previous listing contracts or seller concessions. | Activity for one month can sometimes look extreme due to small sample size.





Change in Median Sales Price from Prior Year (6-Month Average)**



^{**} Each dot represents the change in median sales price from the prior year using a 6-month weighted average. This means that each of the 6 months used in a dot are proportioned according to their share of sales during that period.