Local Market Update - May 2020

A RESEARCH TOOL PROVIDED BY THE REALTOR® ASSOCIATION OF THE SIOUX EMPIRE, INC.



Garretson

- 20.0%

- 40.0%

- 12.0%

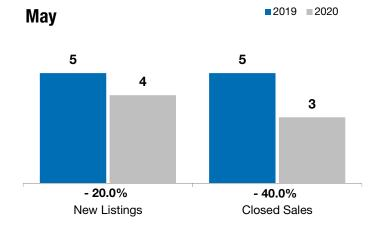
Change in **New Listings**

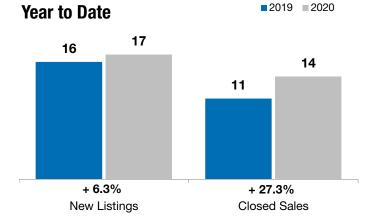
Change in **Closed Sales**

Change in **Median Sales Price**

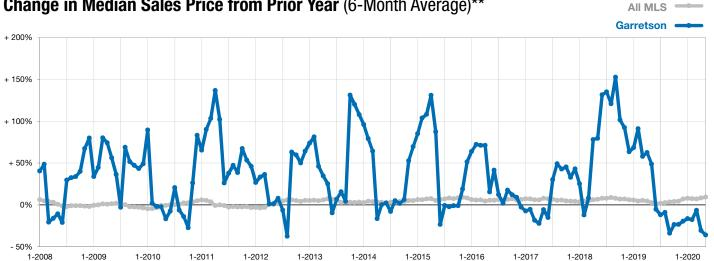
Minnehaha County, SD		May			Year to Date		
	2019	2020	+/-	2019	2020	+/-	
New Listings	5	4	- 20.0%	16	17	+ 6.3%	
Closed Sales	5	3	- 40.0%	11	14	+ 27.3%	
Median Sales Price*	\$179,500	\$158,000	- 12.0%	\$190,000	\$180,250	- 5.1%	
Average Sales Price*	\$218,400	\$182,300	- 16.5%	\$247,273	\$231,046	- 6.6%	
Percent of Original List Price Received*	98.4%	98.8%	+ 0.4%	96.9%	98.4%	+ 1.5%	
Average Days on Market Until Sale	85	69	- 18.0%	75	65	- 13.9%	
Inventory of Homes for Sale	7	4	- 42.9%				
Months Supply of Inventory	2.8	1.2	- 58.6%				

^{*} Does not account for list prices from any previous listing contracts or seller concessions. | Activity for one month can sometimes look extreme due to small sample size.





Change in Median Sales Price from Prior Year (6-Month Average)**



^{**} Each dot represents the change in median sales price from the prior year using a 6-month weighted average. This means that each of the 6 months used in a dot are proportioned according to their share of sales during that period.