## **Local Market Update – December 2020**

A RESEARCH TOOL PROVIDED BY THE REALTOR® ASSOCIATION OF THE SIOUX EMPIRE, INC.



## **Madison**

+ 900.0%

- 41.7%

+ 9.9%

Change in **New Listings** 

December

Change in **Closed Sales** 

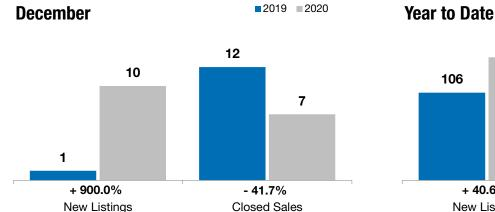
Change in **Median Sales Price** 

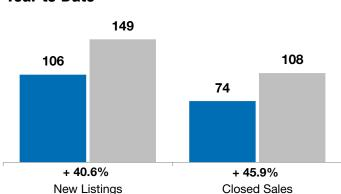
2019 2020

Year to Date

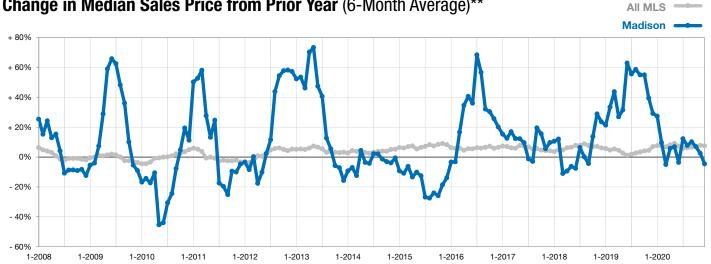
Lake County, SD	Docomboi			roar to Bato		
	2019	2020	+/-	2019	2020	+/-
New Listings	1	10	+ 900.0%	106	149	+ 40.6%
Closed Sales	12	7	- 41.7%	74	108	+ 45.9%
Median Sales Price*	\$136,476	\$150,000	+ 9.9%	\$165,500	\$155,000	- 6.3%
Average Sales Price*	\$179,600	\$240,500	+ 33.9%	\$183,219	\$182,930	- 0.2%
Percent of Original List Price Received*	94.6%	96.4%	+ 1.9%	96.2%	96.6%	+ 0.5%
Average Days on Market Until Sale	107	120	+ 13.1%	100	94	- 5.8%
Inventory of Homes for Sale	29	25	- 13.8%			
Months Supply of Inventory	4.7	2.7	- 43.5%			

<sup>\*</sup> Does not account for list prices from any previous listing contracts or seller concessions. | Activity for one month can sometimes look extreme due to small sample size.





## Change in Median Sales Price from Prior Year (6-Month Average)\*\*



<sup>\*\*</sup> Each dot represents the change in median sales price from the prior year using a 6-month weighted average. This means that each of the 6 months used in a dot are proportioned according to their share of sales during that period.