Local Market Update – February 2021

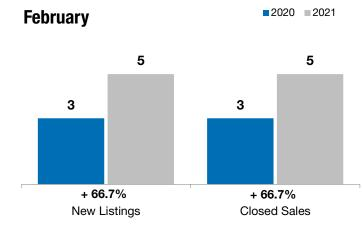
A RESEARCH TOOL PROVIDED BY THE REALTOR® ASSOCIATION OF THE SIOUX EMPIRE, INC.

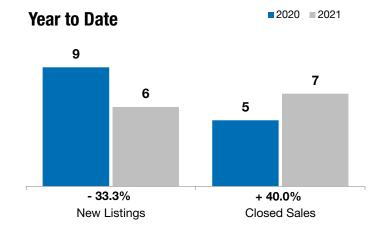


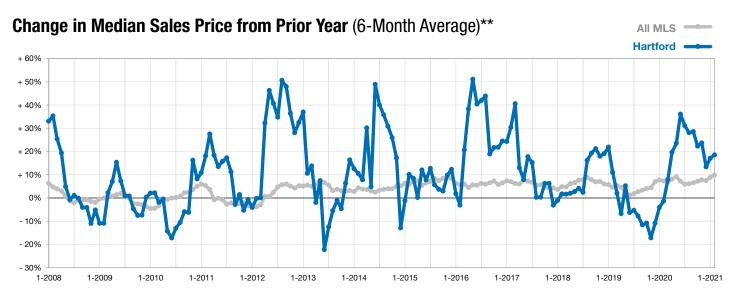
	+ 66.7%	+ 66.7%	- 14.3%
lartford	Change in	Change in	Change in
	New Listings	Closed Sales	Median Sales Price

Minnehaha County, SD	I	February		Year to Date		
	2020	2021	+/-	2020	2021	+/-
New Listings	3	5	+ 66.7%	9	6	- 33.3%
Closed Sales	3	5	+ 66.7%	5	7	+ 40.0%
Median Sales Price*	\$277,750	\$238,000	- 14.3%	\$295,000	\$238,000	- 19.3%
Average Sales Price*	\$270,417	\$266,000	- 1.6%	\$312,650	\$298,320	- 4.6%
Percent of Original List Price Received*	94.2%	101.2%	+ 7.4%	97.0%	102.4%	+ 5.5%
Average Days on Market Until Sale	169	70	- 58.7%	125	86	- 31.3%
Inventory of Homes for Sale	17	9	- 47.1%			
Months Supply of Inventory	3.0	1.4	- 53.8%			

* Does not account for list prices from any previous listing contracts or seller concessions. Activity for one month can sometimes look extreme due to small sample size.







** Each dot represents the change in median sales price from the prior year using a 6-month weighted average. This means that each of the 6 months used in a dot are proportioned according to their share of sales during that period.