Local Market Update – September 2021

A RESEARCH TOOL PROVIDED BY THE REALTOR® ASSOCIATION OF THE SIOUX EMPIRE, INC.



Year to Date

Garretson

Minnehaha County, SD

Inventory of Homes for Sale

Months Supply of Inventory

- 100.0%

- 40.0%

+ 16.0%

Change in **New Listings**

September

2

0.7

- 83.3%

- 81.0%

Change in **Closed Sales**

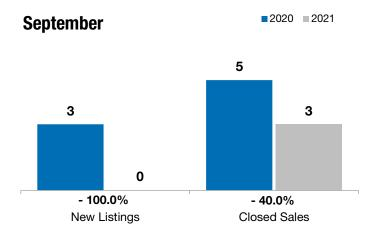
Change in **Median Sales Price**

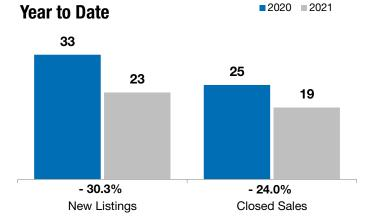
William Gourty, GD						
	2020	2021	+/-	2020	2021	+/-
New Listings	3	0	- 100.0%	33	23	- 30.3%
Closed Sales	5	3	- 40.0%	25	19	- 24.0%
Median Sales Price*	\$235,000	\$272,500	+ 16.0%	\$187,500	\$285,000	+ 52.0%
Average Sales Price*	\$263,300	\$257,800	- 2.1%	\$223,098	\$333,548	+ 49.5%
Percent of Original List Price Received*	97.7%	101.1%	+ 3.4%	98.2%	102.0%	+ 3.9%
Average Days on Market Until Sale	82	54	- 34.0%	72	65	- 9.9%

12

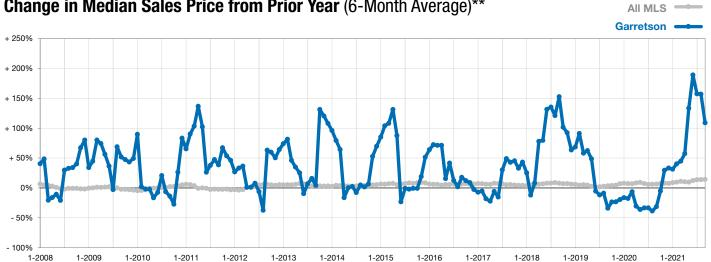
3.6

^{*} Does not account for list prices from any previous listing contracts or seller concessions. | Activity for one month can sometimes look extreme due to small sample size.





Change in Median Sales Price from Prior Year (6-Month Average)**



^{**} Each dot represents the change in median sales price from the prior year using a 6-month weighted average. This means that each of the 6 months used in a dot are proportioned according to their share of sales during that period.