Local Market Update – November 2021

A RESEARCH TOOL PROVIDED BY THE REALTOR® ASSOCIATION OF THE SIOUX EMPIRE, INC.

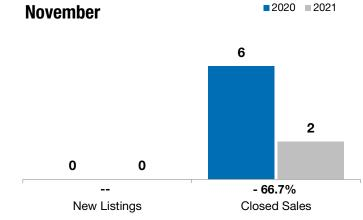


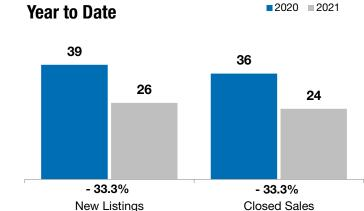
- 66.7% + 12.5%

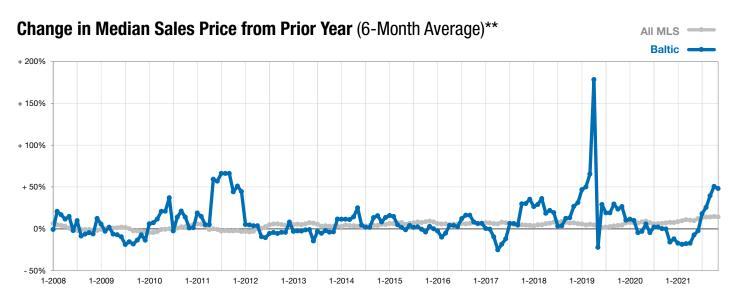
Baltic	Change in	Change in	Change in
	New Listings	Closed Sales	Median Sales Price
	New Listings	Closed Cales	Median Gales I field

Minnehaha County, SD	November		Year to Date			
	2020	2021	+ / -	2020	2021	+/-
New Listings	0	0		39	26	- 33.3%
Closed Sales	6	2	- 66.7%	36	24	- 33.3%
Median Sales Price*	\$247,950	\$279,000	+ 12.5%	\$222,250	\$251,250	+ 13.0%
Average Sales Price*	\$271,300	\$279,000	+ 2.8%	\$249,444	\$286,608	+ 14.9%
Percent of Original List Price Received*	100.6%	102.1 %	+ 1.4%	99.3%	98.4 %	- 1.0%
Average Days on Market Until Sale	73	52	- 29.8%	77	69	- 10.2%
Inventory of Homes for Sale	5	3	- 40.0%			
Months Supply of Inventory	1.4	1.1	- 21.4%			

* Does not account for list prices from any previous listing contracts or seller concessions. Activity for one month can sometimes look extreme due to small sample size.







** Each dot represents the change in median sales price from the prior year using a 6-month weighted average. This means that each of the 6 months used in a dot are proportioned according to their share of sales during that period.