Local Market Update – November 2021

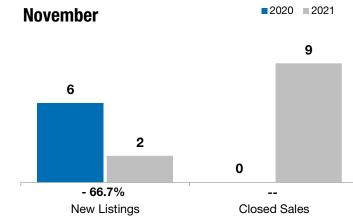
A RESEARCH TOOL PROVIDED BY THE REALTOR® ASSOCIATION OF THE SIOUX EMPIRE, INC.

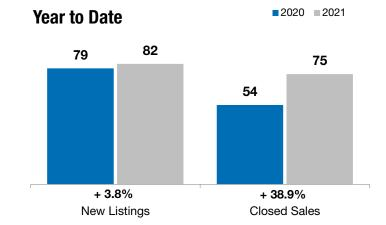


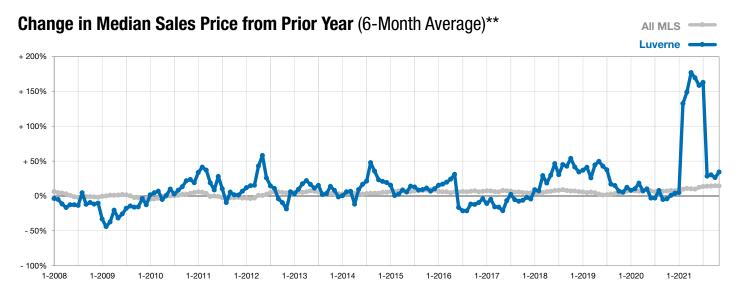
	- 66.7%			
Luvorno	Change in	Change in	Change in	
Luverne	New Listings	Closed Sales	Median Sales Price	

Rock County, MN		November		Year to Date				
		2021	+/-	2020	2021	+/-		
New Listings	6	2	- 66.7%	79	82	+ 3.8%		
Closed Sales	0	9		54	75	+ 38.9%		
Median Sales Price*	\$0	\$159,900		\$146,000	\$169,900	+ 16.4%		
Average Sales Price*	\$0	\$157,022		\$158,944	\$192,157	+ 20.9%		
Percent of Original List Price Received*	0.0%	96.0%		96.2%	97.4%	+ 1.2%		
Average Days on Market Until Sale	0	149		124	127	+ 2.3%		
Inventory of Homes for Sale	37	17	- 54.1%					
Months Supply of Inventory	7.0	2.4	- 65.9%					

* Does not account for list prices from any previous listing contracts or seller concessions. | Activity for one month can sometimes look extreme due to small sample size.







** Each dot represents the change in median sales price from the prior year using a 6-month weighted average. This means that each of the 6 months used in a dot are proportioned according to their share of sales during that period.