Local Market Update – April 2022

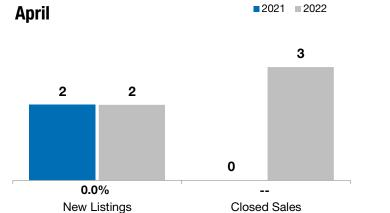
A RESEARCH TOOL PROVIDED BY THE REALTOR® ASSOCIATION OF THE SIOUX EMPIRE, INC.

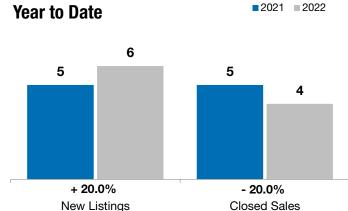


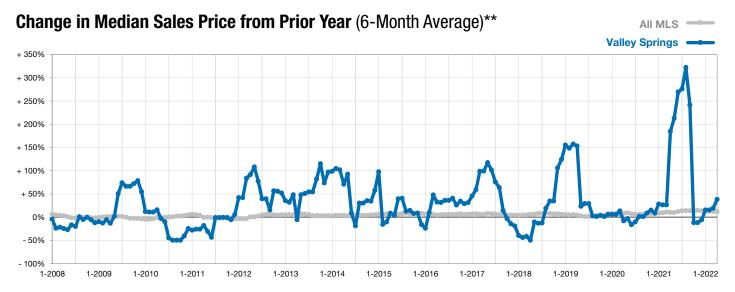
	0.0%		
Valley Springs	Change in	Change in	Change in
	New Listings	Closed Sales	Median Sales Price

Minnehaha County, SD		April			Year to Date		
	2021	2022	+ / -	2021	2022	+/-	
New Listings	2	2	0.0%	5	6	+ 20.0%	
Closed Sales	0	3		5	4	- 20.0%	
Median Sales Price*	\$0	\$276,000		\$190,000	\$333,000	+ 75.3%	
Average Sales Price*	\$0	\$295,333		\$357,960	\$319,000	- 10.9%	
Percent of Original List Price Received*	0.0%	101.8%		98.3%	101.5%	+ 3.4%	
Average Days on Market Until Sale	0	52		48	67	+ 37.4%	
Inventory of Homes for Sale	2	3	+ 50.0%				
Months Supply of Inventory	0.7	1.9	+ 162.5%				
-	0.7	1.9	+ 162.5%				

* Does not account for list prices from any previous listing contracts or seller concessions. | Activity for one month can sometimes look extreme due to small sample size.







** Each dot represents the change in median sales price from the prior year using a 6-month weighted average. This means that each of the 6 months used in a dot are proportioned according to their share of sales during that period.