## Local Market Update – May 2022

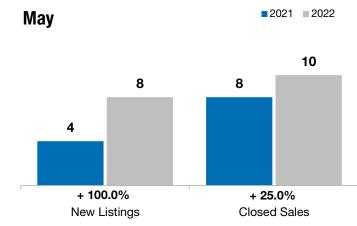
A RESEARCH TOOL PROVIDED BY THE REALTOR® ASSOCIATION OF THE SIOUX EMPIRE, INC.

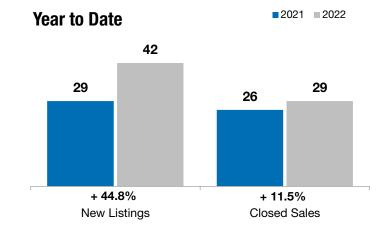


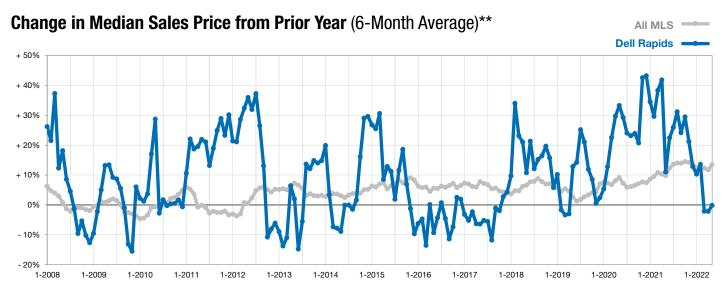
	+ 100.0%	+ 25.0%	- 4.4%
<b>Dell Rapids</b>	Change in	Change in	Change in
	<b>New Listings</b>	Closed Sales	Median Sales Price

Minnehaha County, SD	May			Year to Date		
	2021	2022	+ / -	2021	2022	+ / -
New Listings	4	8	+ 100.0%	29	42	+ 44.8%
Closed Sales	8	10	+ 25.0%	26	29	+ 11.5%
Median Sales Price*	\$309,500	\$295,950	- 4.4%	\$260,950	\$255,000	- 2.3%
Average Sales Price*	\$315,588	\$364,350	+ 15.5%	\$323,087	\$342,393	+ 6.0%
Percent of Original List Price Received*	101.1%	101.9%	+ 0.8%	102.0%	100.4%	- 1.5%
Average Days on Market Until Sale	66	56	- 14.4%	109	60	- 44.5%
Inventory of Homes for Sale	14	14	0.0%			
Months Supply of Inventory	2.5	2.4	- 5.6%			

\* Does not account for list prices from any previous listing contracts or seller concessions. | Activity for one month can sometimes look extreme due to small sample size.







\*\* Each dot represents the change in median sales price from the prior year using a 6-month weighted average. This means that each of the 6 months used in a dot are proportioned according to their share of sales during that period.